

Birds with artist KAITLIN FERGUSON



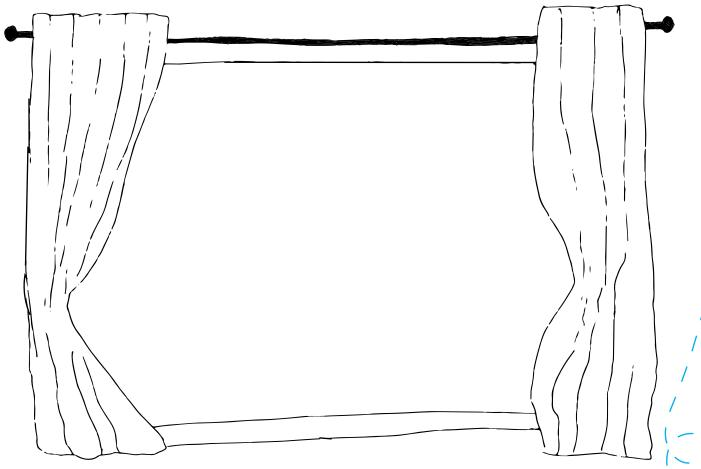
Looking Out of Your Window

Lots of artists have drawn what they can see from their windows.

Have a look out of your window and try to draw what you can see.

Are there any birds?

If not, draw the birds you'd like to see.....



Have a go at making a little bird from paper. Try cutting, tearing, folding and curling the paper. You could use glue and sticky tape too, if you have some.

Can your bird fly?

Can you hang it by your window?

Here are some of Kaitlin's birds....





Yellowhammer

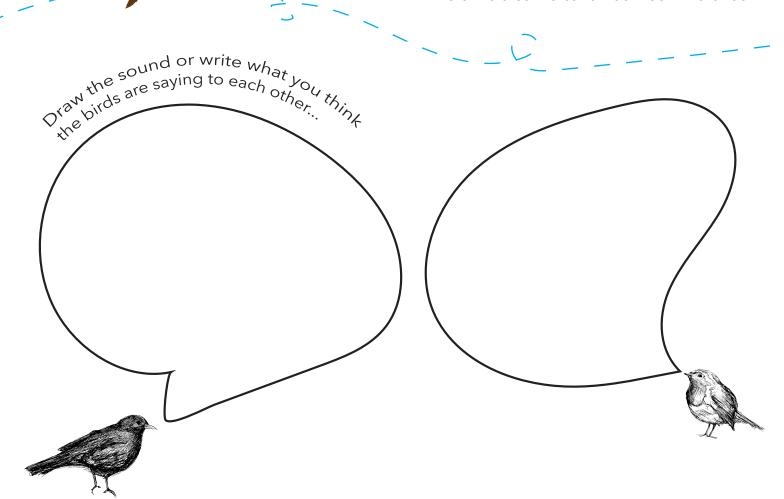
but-no-cheese

Going Outside

Take this page and a pencil on a walk outside. Count how many birds that you see.

How many different birds can you hear?

Sit down somewhere safe and close your eyes, listen to a conversation between two birds.



Try saying these bird sounds: Can you copy the bird sounds you can hear? How would you spell these? 'Prrurrp!' Baby Robin 'Yaffle' Woodpecker 'Kee-ree-ree' Swift little-bit-of-bread



Exploring by the UEA Broad

Like artists, birds are always on the look-out for things they can use. They are great collectors and skilled makers.

Look all around you, up high and down low.

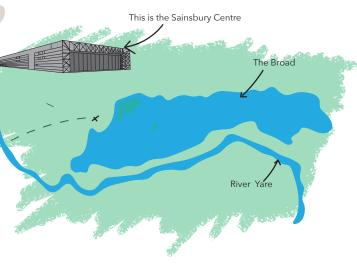
Collect new natural materials which look useful.

There are lots of sculptures on display outside the Sainsbury Centre, around the university campus, and by the water.

Bring a little pack of art materials with you, and take a walk around the Broad in preparation for making a small sculpture.

Remember to keep a safe distance from the water's-edge, and from other people.

Take extra care if the ground is wet and muddy.



Walk to the Elizabeth Frink sculptures by the Broad.

What do you think they look like?

How would they walk?

Do you think they wade in the water?


Do you think they swim?

Can they fly?

Imagine yourself as one of Frink's birds, can you move your legs and flap your wings....

Really Fast! then

Really Slow....






Bird's-eye View



What can a bird see from up in the sky or in a tree?

Do you think they have noticed the sculptures by Anthony Gormley on the UEA rooftops?

Draw your walk from above in this box Your drawing could be like a map, or a patch-work pattern of trees, grass, buildings, paths and roads...



Make a little bird with the things you collected and those you brought with you.

Take a photo of it outside near the Sainsbury Centre.

You could share your photo with us on Facebook or Instagram @SainsburyCentreLearning

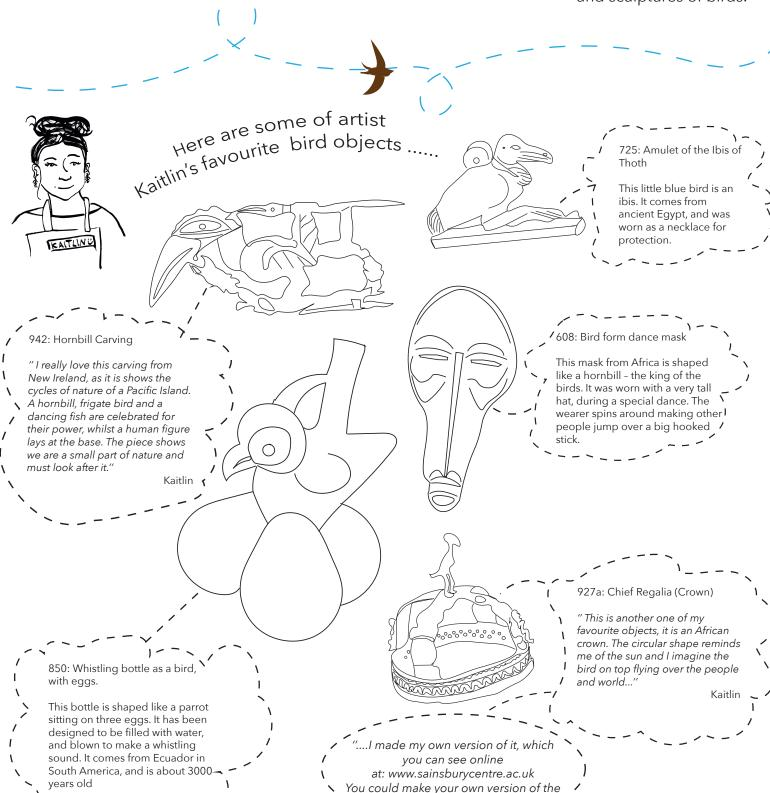
Can you imagine your bird as a large sculpture to be displayed at UEA? Artists often make small 'maquettes' to test out ideas, before they make bigger versions. How big would your bird be? What would you make it from?



You can see more from the collection online:
www.sainsburycentre.ac.uk/art-and-objects/

Birds in the Sainsbury Centre Collection

There are lots of birds inside the Sainsbury Centre too. In the gallery there are things from all around the world. For thousands of years artists have made drawings, paintings, and sculptures of birds.



Share your thoughts and artworks with us using #SCOnline



